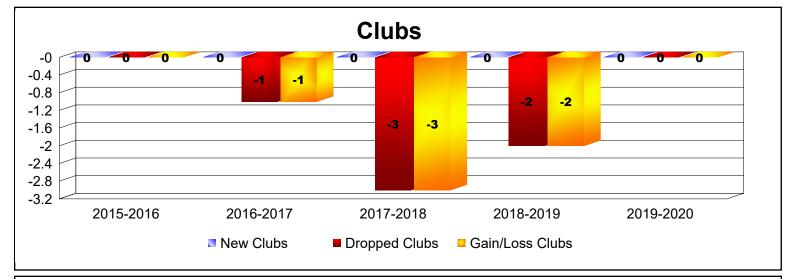
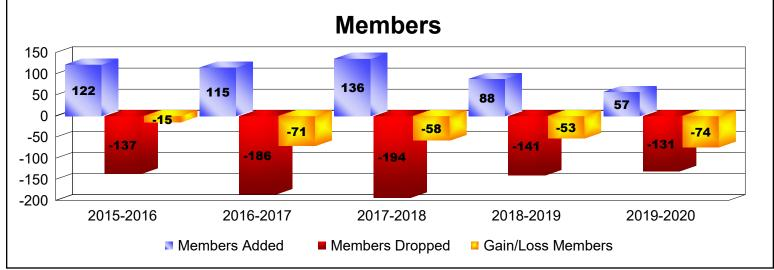
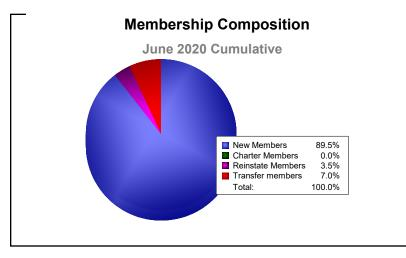
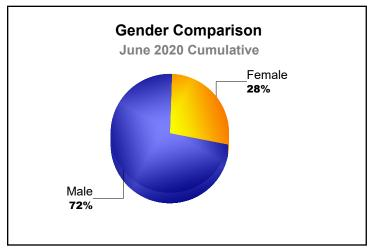
District 5 SE As of June 2020 Cumulative

Year	New Clubs	Dropped Clubs	Gain/ Loss Clubs	New Members	Charter Members	Reinstate Members	Transfer Members	Total Member Added	Total Members Dropped	Gain/ Loss Members
2015-2016	0	0	0	118	0	2	2	122	-137	-15
2016-2017	0	-1	-1	103	1	5	6	115	-186	-71
2017-2018	0	-3	-3	124	0	2	10	136	-194	-58
2018-2019	0	-2	-2	78	0	8	2	88	-141	-53
2019-2020	0	0	0	51	0	2	4	57	-131	-74
Average	0	-1	-1	95	0	4	5	104	-158	-54









MBR0065 Page 1 of 1 7/7/2020 3:39:11AM